

Learner Workbook

UIP2 – Infection prevention (COVID-19) for Beauty Therapy and Nail Services

This workbook can help you to prepare for assessment for the following unit:

UIP2 - Learning Outcomes

Learners will:

- 1. Understand the causes, transmission and effects of COVID-19
- 2. Understand social responsibility for the beauty therapy and nail services sector in relation to COVID-19
- 3. Understand the controls necessary to prevent the spread of COVID-19
- 4. Understand the importance of Personal Protective Equipment (PPE), hand hygiene and personal hygiene in the prevention of COVID-19
- 5. Understand potential hazards and risks and the workplace procedures necessary to prevent the spread of COVID-19 in the beauty salon/nail bar
- 6. Understand decontamination and waste management processes relevant to beauty therapy and nail services

AC mapped

Learner name:



Introduction

Please provide detailed answers to all the questions in this workbook.

Sources of information and guidance for the potential answers include:

- The unit specification
- The PowerPoint presentation
- Other relevant and credible information sources, e.g. government and public health websites of the country therein, textbooks, professional journals and associations



LO1 – Understand the causes, transmission and effects of COVID-19

1. Describe the following. (AC 1.1)

	Description
Conditions required for the spread of infection	
Possible sources of infection	
Cross-infection	
Routes of transmission	
Routes of infection - general	
Routes of infection – COVID-19	




2. What is the 'Chain of Infection'? (AC1.2)

Description		
Chain of Infection		

3. What is a pathogen? (AC1.2)

Description		
Pathogen		

4. Label the diagram to identify the stages in the chain of infection. (AC 1.2)






5. Describe what COVID-19 is. (AC 1.3)

COVID-19

6. What are the main symptoms of COVID-19? (AC1.3)





7. List some of the less common symptoms of COVID-19. (AC 1.3)







8. Explain how COVID-19 is spread. (AC 1.3)

9. Who can spread COVID-19? (AC 1.3)

10. Who can catch COVID-19? (AC 1.3)



11. Who is classed as being at higher risk from COVID-19? (AC 1.3)

12. How can infection from COVID-19 occur? (AC 1.3)

13. How long can COVID-19 survive on the following surfaces: (AC 1.3)

Surface	Hours
Plastic/Stainless Steel	
Copper	
Cardboard	



LO2 – Understand social responsibility for the beauty therapy and nail services sector in relation to COVID-19

14. What is social responsibility? (AC2.1)

15. Describe the key principals of social responsibility in relation to COVID-19? (AC2.1)

16. What are the benefits of social responsibility in relation to COVID-19? (AC 2.1)



17. How can the beauty therapist/nail technician demonstrate social responsibility in their own role? (AC 2.2)

18. How can the health and wellbeing of staff be maintained in relation to COVID-19? (AC 2.3)



19. How can the health and wellbeing of clients be maintained in relation to COVID-19? (AC 2.3)



LO3 – Understand the controls necessary to prevent the spread of COVID-19

20. List the standard infection control precautions necessary to break the chain of infection. (AC 3.1)

21. What additional precautions help to break the chain of infection in relation to COVID-19? (AC 3.1)




22. List the workplace standard infection control procedures that should be used in the beauty salon/nail bar. (AC 3.2)

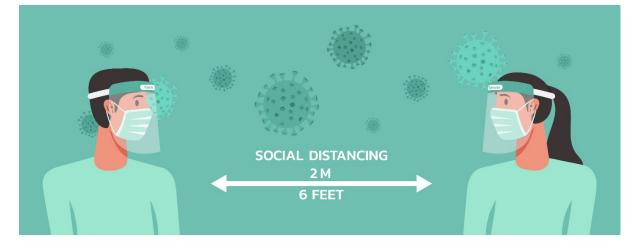
23. Explain the process of risk assessment. (AC 3.3)

24. Why is risk assessment important in the beauty salon/nail bar in relation to COVID-19? (AC 3.3)



25. Explain what is meant by 'social distancing' and why it is important. (AC 3.4)





26. Why is respiratory hygiene and cough etiquette important? (AC 3.5)



27. Design a poster on respiratory hygiene/cough etiquette for the beauty salon/nail bar. (AC 3.5)



LO4 – Understand the importance of Personal Protective Equipment (PPE), Hand Hygiene and Personal Hygiene in the prevention of COVID-19

28. Define Personal Protective Equipment (PPE)? (AC 4.1)

29. What is the role of PPE in the prevention and control of COVID-19? (AC 4.1)

30. Describe employer responsibilities in relation to the provision and use of PPE (AC 4.1)

31. What are the two types of PPE appropriate for use in the beauty salon/nail bar? (AC 4.1)



32. Outline the PPE suitable for staff and clients in relation to COVID-19. (AC 4.1)

Staff	Clients

33. Describe the risks associated with the incorrect use of PPE. (AC 4.1)

34. What key factors should be considered when selecting PPE? (AC 4.2)

35. List the sequence for putting on PPE. (AC4.2)



36. Describe the sequence for removing PPE. (AC4.2)

PPE removal sequence		
Therapist/technician		
Client		

37. Define Aerosol Generating Procedures (AGPs) (AC 4.3)



39. What is the role of RPE in the prevention and control of COVID-19? (AC4.3)



40. Explain fit testing for Respiratory Protective Equipment (RPE) (AC4.3)

41. Why is hand hygiene important in the prevention and control of COVID-19? (AC4.4)

42. What are the advantages and disadvantages of hand hygiene methods? (AC4.4)

	Advantages	Disadvantages
Hand washing		
Hand sanitising		

43. How long should hand hygiene methods be performed in order to be effective? (AC 4.4)

Hand sanitising



44. List the occasions when the beauty therapist/nail technician should perform hand hygiene (AC4.4)

45. Explain the role of personal hygiene in infection prevention and control. (AC4.5)



46. How should the beauty therapist/nail technician demonstrate good personal hygiene and why? (AC 4.5)

47. What personal hygiene recommendations should be made to the client? (AC4.5)



LO5 – Understand potential hazards and risks and the workplace procedures necessary to prevent the spread of COVID-19 in the beauty salon/nail bar

48. Describe the following. (AC 5.1)

Hazard	Risk

49. List the types of hazards which may occur in the beauty salon/nail bar in relation to COVID-19 and the possible risk management. (AC 5.1)

Hazard	Risk management



50. What information would be required in a COVID-19 safe checklist? (AC 5.2)

51. Outline safe and hygienic working practices. (AC5.2)

Pre-treatment/ service	
Client arrival	
During treatment/ service	
Post-treatment/ service	
Decontamination following treatment/service	



52. In the table below describe the possible adaptations for the treatments/services listed (AC 5.2)

General precautions		
Service/Treatment		
(Restrictions according to the country therein)	Possible treatment adaptations (Adhere to restrictions of the country therein)	Hazard(s)
Consultation		
Facial treatments including skin analysis		
Facial electrical treatments for example micro current, galvanic		
Microdermabrasion treatments		
Eyelash/eyebrow treatments		
Eyelash extension services		
Waxing, sugaring and threading services – body and facial areas		
Make-up services		
Massage treatments		





Spa treatments	
Skin tanning services	
Body electrical treatments	
Electrolysis treatments	
Manicure/pedicure services	
Nail enhancement services, for example gel, liquid and powder	
Nail art services	
Micropigmentation	
Microblading	
Laser	
Laser Tattoo Removal	
Intense Pulsed Light (IPL)	
Ultrasound	
Skin Peeling	
Skin Needling	
Radio Frequency	



LO6 – Understand decontamination and waste management processes relevant to beauty therapy and nail services

53. Define the following. (AC 6.1)

Contamination	Decontamination		

54. Why is environmental decontamination important and when should it be carried out? (AC6.1)

55. What are the three stages of environmental decontamination? (AC 6.1)

1.	
2.	
3.	



56. List the types of chemicals, equipment and processes necessary for the management of hygiene and infection prevention and control in the beauty salon/nail bar (as applicable). (AC 6.1)

	Chemicals	Equipment	Processes
Products/stock			
Tools			
Equipment			
Reception area			
Client waiting area			
Beauty salon/nail bar working areas			
Rest rooms/toilet facilities			
Staff rooms(s)			
Beauty salon/nail bar office(s)			
Training room(s)			
Entrance/exit/stairs/corridors			
High-touch surfaces/areas			

57. How should contaminated/dirty and decontaminated/clean tools and equipment be managed? (AC6.1)

Contaminated/dirty	Decontaminated/clean



58. When working with cleaning chemicals, why is it important to work with the regulations of the country therein, and to follow manufacturers' instructions and Safety Data Sheets? (AC6.1)

59. How must used linen be handled, transported and processed to prevent contamination of self, clothing and the working environment? (AC 6.2)

60. Why is correct waste management important? (AC 6.3)



61. What are the risks associated with incorrect waste management? (AC6.3)

62. What different types of waste are produced in the beauty salon/nail bar and how should they be disposed of? (AC6.3)